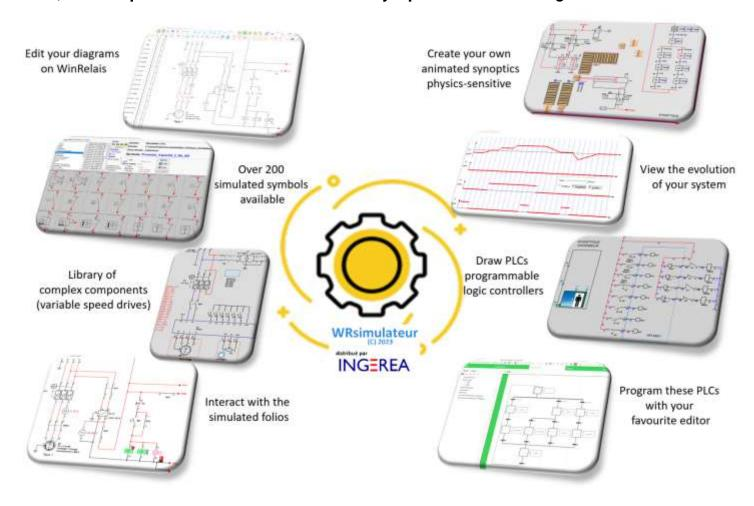
WinRelay STUDIO

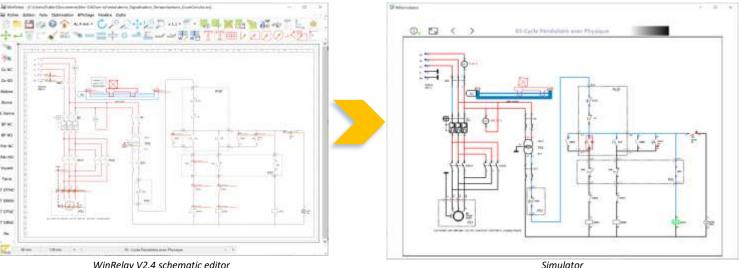


Wiring diagram Design & Simulation

WinRelay STUDIO is the combination of the WinRelay V2.4 schematic editor and a Simulator. With WinRelay STUDIO you can design and simulate in a realistic way your electrical schematics (IEC & NEMA) but also pneumatic schematics as well as synoptic views with a single software.

TM



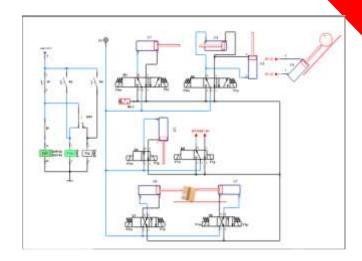


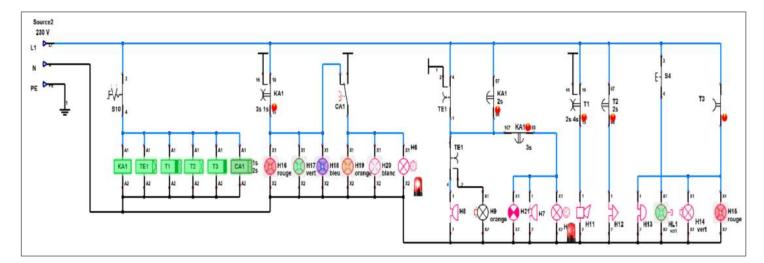
WinRelay STUDIO

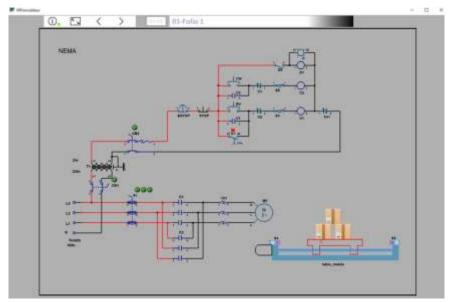
184

Main features:

- All the features of WinRelais PREMIUM or EXPERT versions
- New library of simulatable symbols IEC & NEMA
- Simulation of up to 32 folios
- Interaction on control devices
- Short circuit test
- Display of measured values (ammeter, voltmeter)
- Animation of electrical symbols and conductors
- Animation of synoptic views and objects with physical motor
- Drawing of curve and time diagrams
- MODBUS/TCP IP communication interface
- Interactive folio referrals during simulation
- ZOOM function with image movement on the screen
- Full screen schematic display function
- Available as a site licence (unlimited number of installations)







System requirements:

- MS Windows 10 et 11
- OPEN GL compatible graphics card
- RAM memory : 8 GoHard disk : 1 Go

